

HOW TO REGISTER ONLINE

To register online during registration period:

1. Go to www.du.edu.om, then click DU SIS icon.

















2. Enter Your Username and Password.


Note: click on Forgot your password if you lose it.

LOGSIS

Logos Student Information System







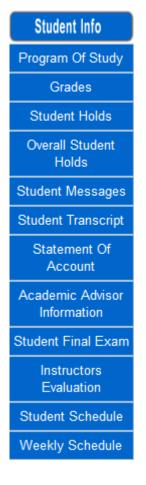
Unauthorized use of this site is prohibited and may subject you to civil and criminal prosecution.



3. After successful login to student's portal, you will find the following lists:







4. In order to register courses, click on "Register in Courses" link in the "Registration" menu.

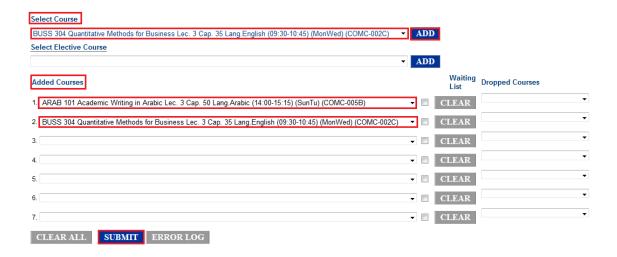




5. On this screen, you can control the Registration, Drop and Waiting list:

A / You can choose the courses by clicking on select course then ADD.

The courses will be showing down in Added Courses list, then click SUBMIT.



B / You can **Drop** previously registered courses by clicking on **Dropped courses** then **SUBMET**.





C/You can register on the waiting list by ticking venext to the full course then click on SUBMIT.

Note: If the course is full it will be in yellow highlight.







D/You can do all previously steps at one time.





6. click on "Student Schedule" or "Weekly Schedule" link in the "Student Info"

menu.



Student Schedule

Crs.#	Title	Cr	Fin Cr	Sec#	Room	Day	Time	Date	Instructor		Abs %	
ARAB 101	Academic Writing in Arabic	3	3	1	COMC-002B	SunTu	15:30 - 16:45				-	ABSENCES
BUSS 304	Quantitative Methods for Business	3	3	1	COMC-002B	MonWed	11:00 - 12:15			INST INFO	-	ABSENCES
BUSS 306	Strategic Management	3	3	1	COMC-003B	SunTu	09:30 - 10:45				-	ABSENCES
ENGL 204	Advanced English for Academic Purposes and Research	3	3	1	COMC-008A	SunTu	12:30 - 13:45					ABSENCES

Weekly Schedule

